

### **GOVERNMENT OF KARNATAKA**

## **DEPARTMENT OF HEALTH & FAMILY WELFARE**

#### COVID-19

### **MEDIA BULLETIN**

DATE: 20-05-2023

The first case of Corona Virus infection, which has caused a pandemic resulting in catastrophic health implications and human miseries throughout the globe, was detected in state on 08.03.2020. It was a case of international traveler returning to Bengaluru Urban.

A robust surveillance system with elaborate contingency plan is in place for limiting the spread of the disease.

In the fight against COVID-19 pandemic an effective intervention in the form of COVID vaccination has been implemented in Karnataka since January 16<sup>th</sup> 2021 as per Government of India operational guidelines.

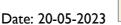
The state is addressing the ongoing challenge of COVID 19 through the 5 pillars of Management i.e., "Test-Track-Treat-Vaccinate and Adherence to COVID Appropriate Behaviour".

1	Today's Discharges	25
2	Total Discharges	4047484
3	Today's Tests Conducted	11501
4	Total Tests Conducted	70828698
5	Today's Positives	41
6	Total Active Cases	243
7	Deaths Reported Today	1
8	Total Covid Deaths	40312
9	<b>Total Positive Cases</b>	4088081
10	Positivity Rate for the day	0.35%
11	Weekly Total Positivity Rate <sup>#</sup>	1.00%
12	Case Fatality Rate (CFR) for the day	2.43%
13	Weekly Case Fatality Rate <sup>#</sup>	0.34%


# From 14-05-2023 to 20-05-2023

		CUMULATIVE						
SI. No	Intl Airport	No of Intl flights	No of passengers	Passenger tested	Result Recived	Positive Reports	Positive (May -2023)	Positive since 2020
1	Bengaluru	33	7125	139	117	2	11	3670
2	Managaluru	5	866	19	0	0	0	678

	Particulars	Cumulative
Α	Total Passengers screened at Air ports	2956579
В	Total Passengers tested at Airports	85818









COVID-19 Vaccination cove Source: CoWIN	N Portal district wise	
	Day 854 (till 3:30 PM)	Cumulative (16.01.2021 to 20.05.2023
Achievement of HCW 1st dose	0	766654
Achievement of HCW 2nd dose	0	767122
Achievement of HCW Precaution Dose	1	545260
Achievement of FLW 1st dose	0	946409
Achievement of FLW 2nd dose	0	949625
Achievement of FLW Precaution Dose	0	610748
Achievement of 12-14 years 1st dose	1	2325340
Achievement of 12-14 years 2nd dose	7	2150890
Achievement of 15-17 years 1st dose	0	2816438
Achievement of 15-17 years 2nd dose	3	2719852
Achievement of 18-44 years 1st dose	1	29396805
Achievement of 18-44 years 2nd dose	4	29576418
Achievement of 44-59yrs 1st dose	0	11601260
Achievement of 44-59yrs 2nd dose	0	11776644
Achievement of above 60 years 1st dose	0	7321569
Achievement of above 60 years 2nd dose	0	7450863
Achievement of 18+ years Precaution Dose	2	6716693
Achievement of 60+ years Precaution Dose	0	3711336
Achievement of > 45 years 1st dose	0	18922829
Achievement of > 45 years 2nd dose	0	19227507
Total 1st dose administered	2	55174475
Total 2nd dose administered	14	55391414
Total Precaution Doses administered	3	11584037
Total Achievement	19	122149926
Severe AEFIs	0	2
Serious AEFIs	0	23

# **LABORATORY DATA**

Test	done	details	<b>-19-05-202</b> 3

Date	Rapid Antigen Detection Test	RT PCR & Other methods	Total Test	
Today	4307	7194	11501	
Cumulative Total (For 2023 till today)	455053	643097	1098150	
Cumulative Total (For 2022)	3165442	9977684	13143126	
Cumulative Total (For year 2021)	6954678	35436679	42391357	
Cumulative Total (for year 2020)	3726803	10469262	14196065	
Cumulative Total (Tilldate)	14301976	56526722	70828698	

	Genome Sequencing COVID -19 Variants identified till date.												
SI.	V-C/V-I	March 2021- Dec- 2021		Jan-2022- Dec-2022		Jan-Mar-2023		Apr-23		Grand Total			
No.	VoC/VoI	VOC reported	% contribution	VOC reported	% contribution	VOC reported	% contribution	VOC reported	% contribution	VOC reported	% contribution		
1	Alpha	156	3.50%	-	-			-		156	0.78%		
2	Beta	8	0.20%		-					8	0.03%		
3	Delta & its Sublineages	4027	90.70%	599	4.02%					4626	23.09%		
4	Others (ETA/kappa/ pango)	184	4.10%	961	6.45%	115	26.86%	32	11.30%	1292	6.45%		
5	Omicron of Which	66	1.50%	13319	89.50%	313	73.13%	251	88.69%	13949	69.63%		
5a	BA 1.1.529	62	93.90.%	1809	13.58%	2	0.63%			1873	13.42%		
5b	BA1	4	6.10%	132	0.99%					136	0.97%		
5с	BA2			9904	74.53%	16	5.11%			9920	71.11%		
5d	BA3	-	-	19	0.14%		0.00%	2	0.79%	21	0.15%		
5e	BA4	-	-	102	0.76%	0	0.00%			102	0.73%		
5F	BA5	•		1132	8.49%		0.00%			1132	8.11%		
	(i) XBB			221	1.65%	295	94.24%	158	99.20%	765	5.48%		
	Total	4441		14879		428		283		20031			

<sup>\*</sup>Data received from SSU.









# **Programmatic Updates**

## Mental Health Counselling Data (held on 19.05.2023)

No of patients counselled	Cumulative No of patients counselled
0	2808460

1	Karnataka has operationalised State Control Room & District Control Room for real time monitoring, address COWIN portal issues, AEFI queries and media scanning.							
02	"Corona Watch" Mobile AP-P- can be downloaded from <a href="https://covid19.karnataka.gov.">https://covid19.karnataka.gov.</a> in In this app you can see							
	the spots visited by Positive Patients up to 14 days Prior to testing Positive. Also, it shows the nearest First							
	Respondent Hospitals and Helpline numbers.							
03	During the COVID-19 lockdown period, for assisting public on fever, cold, cough & respiratory Problems							
	a unique helpline Number 14410 called "Apthamitra" has been started by Government of Karnataka. 210 lines							
	have been reserved for receiving calls of COVID-19.							
04	To know the Result of the Covid test using SRF ID, please followthe link-							
	https://www.covidwar.karnataka.gov.in/service1							

Appeal to Public: Any individual who has been in personal contact with COVID-19 infected person must remain in Home Isolation irrespective of having any symptoms or not. Also, should self-notify if symptomatic to nearest Government Hospital or free call "Aptamitra" Helpline 14410. Follow COVID appropriate behavior such as maintain personal hygiene, wear mask covering both nose and mouth, use tissue paper/handkerchief while coughing or sneezing, frequently wash hands with soap and water or use hand sanitizer, maintain social distance and avoid attending mass social gatherings etc.,

All the Guidelines and Advisories are available at State Health and Family Welfare Department Website:

https://karunadu.karnataka.gov.in/hfw/kannada/Pages/covid-19.aspx

Govt. of Karnataka Official COVID-19 Information Website:

http://covid19.karnataka.gov.in

Date: 20-05-2023

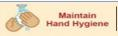
#### **COVID-19 Vaccination Program Information:**

#### District wise COVID-19 vaccination coverage Cumulative till 20.05.2023, 3:30 PM (Source: District wise coverage in CoWIN Portal) Achievement of 12-14 Achievement of 15-17 ement of 18-44 ment Health Care Worker Achievement Front Line Worker **Total Achievement** District Achievement of 45+ years of 60+ years Total Doses 1st Dose 1st Dose 2nd Dose 2nd Dose BBMP 382052 373683 Belagavi Mysore Bellary Tumkur Kalaburgi Vijavapura Dakshina Kannada Dharwad Hassan Bagalkot Mandya Raichur Bangalore Urban Chitradurga Shimoga Ridar Davanagere Kolar Haveri Koppal Uttar Kannada Udupi Chikkaballapur Yaddir Bangalore Rural Ramanagara Chikamagalu Gadad Chamarajanaga Kodagu Total 2325340 2150890

Date: 20-05-2023











	Districtwise Abstract of COVID-19											
SI. No	District Name	Today's Positives	Total Positives	Today's Discharges	Total Discharges	Total Active Cases	Today's Reported Covid Deaths	Total Covid Deaths	Death due to Non-Covid reasons			
1	Bagalakote	0	41320	0	40949	2	0	369	0			
2	Ballari	2	117802	0	116002	5	0	1793	2			
3	Belagavi	0	101943	0	100935	0	0	1006	2			
4	Bengaluru Rural	1	80816	1	79886	16	0	914	0			
5	Bengaluru urban	6	1886588	17	1869476	112	0	16999	1			
6	Bidar	0	30117	0	29693	0	0	420	4			
7	Chamarajanagara	0	44473	0	43934	0	0	528	11			
8	Chikkaballapura	1	56262	1	55798	1	0	462	1			
9	Chikkamagaluru	1	58293	1	57885	1	0	407	0			
10	Chitradurga	0	46716	0	46474	0	0	242	0			
11	Dakshina Kannada	2	137321	0	135452	4	0	1855	10			
12	Davanagere	0	58510	2	57880	1	0	629	0			
13	Dharwada	0	86534	0	85112	2	0	1413	7			
14	Gadag	0	30727	0	30386	2	0	339	0			
15	Hassana	0	146018	1	144705	2	0	1309	2			
16	Haveri	0	27304	0	26628	0	0	676	0			
17	Kalaburagi	1	78018	0	77119	3	1	896	0			
18	Kodagu	2	50931	0	50574	2	0	354	1			
19	Kolara	1	64388	0	63720	1	0	667	0			
20	Koppala	0	41621	0	41076	0	0	545	0			
21	Mandya	1	102529	0	101815	2	0	712	0			
22	Mysuru	1	234509	1	231917	16	0	2576	0			
23	Raichuru	0	46486	0	46114	2	0	370	0			
24	Ramanagara	0	31352	0	31003	0	0	349	0			
25	Shivamogga	14	86191	1	84988	52	0	1150	1			
26	Tumakuru	5	160988	0	159758	5	0	1225	0			
27	Udupi	0	96511	0	95957	4	0	550	0			
28	Uttara Kannada	1	72315	0	71490	5	0	820	0			
26	Vijayanagar	0	149	0	148	1	0	0	0			
30	Vijayapura	2	41285	0	40760	2	0	523	0			
31	Yadagiri	0	30028	0	29817	0	0	211	0			
32	Others*	0	36	0	33	0	0	3	0			
	Total	41	4088081	25	4047484	243	1	40312	42			









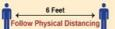


# Annexure - I

	Today's Discharges								
Sl.No	District Name	Total	Patient Number*						
1	Bagalakote	0	0						
2	Ballari	0	0						
3	Belagavi	0	0						
4	Bengaluru Rural	1	4144583						
5	Bengaluru Urban	17	4144527 4144528 4144532 4144561 4144424 4144442 4144529 4144541 4144542 4144552 4144563 4144564 4144599 4144600 4144603 4144640 4144474						
6	Bidar	0	0						
7	Chamarajanagara	0	0						
8	Chikkaballapura	1	4144562						
9	Chikkamagaluru	1	4144433						
10	Chitradurga	0	0						
11	DakshinaKannada	0	0						
12	Davanagere	2	4144118 4144439						
13	Dharwada	0	0						
14	Gadag	0	0						
15	Hassana	1	4144546						
16	Haveri	0	0						
17	Kalaburagi	0	0						
18	Kodagu	0	0						
19	Kolara	0	0						
20	Koppala	0	0						
21	Mandya	0	0						
22	Mysuru	1	4144560						
23	Raichuru	0	0						
24	Ramanagara	0	0						
25	Shivamogga	1	4144584						
26	Tumakuru	0	0						
27	Udupi	0	0						
28	Uttara Kannada	0	0						
29	Vijayanagar	0	0						
30	Vijayapura	0	0						
31	Yadagiri	0	0						
	Total	25							

<sup>\*</sup> Patient numbers are State P Code









# Annexure – 2

	Today's Reported COVID-19 Deaths: 01											
SI. No	District	State P No.	Age in Yrs	Sex	Descrip tion	Symptoms	Co- Morbidities	DOA	DOD	Place of Death		
1	Kalaburagi	4144712	65	Female	SARI	Fever, Breathlessness	DM, CKD	17-05-2023	19-05-2023	Designated Hospital		

